# POSSIBILITY OF LIBERATING SOLAR ENERGY VIA WATER ARC EXPLOSIONS

George Hathaway Hathaway Consulting Services 39 Kendal Avenue Toronto, Ontario M5R 1L5 Canada Phone 416-929-9059; Fax 416-929-9059

Peter Graneau Center for Electromagnetics Research Northeastern University Boston, MA 02115 Phone 508-369-7936; Fax 508-369-7936

# ABSTRACT

This paper reports progress in an experimental investigation, started in the Hathaway laboratory in 1994, which deals with the liberation of intermolecular bonding energy from ordinary water by means of an arc discharge. A new fog accelerator is described and a table of results of the kinetic energies of fog jets is included. The energy of liquid cohesion is stored in water during condensation when the vapor molecules transform their kinetic energy to potential energy. Since the kinetic energy of the vapor was acquired by solar heating of the atmosphere, it is solar energy in concentrated form that is being liberated by water arc explosions.

# INTRODUCTION

Frungel (1948) discovered the working principle of water arc launchers. The arc was established in a small cavity between a vertical rod electrode and a coaxial ring electrode by the discharge of a capacitor. The unusual strength of the explosions led to the development of a new technology known as electro-hydraulic metal forming (Gilchrist and Crossland, 1967). It was clearly recognized from the start that water arcs were relatively cold and no steam was raised. Measurements of arc explosion forces were started at MIT (Graneau and Graneau, 1985) and continued at Northeastern University (Azevedo et al, 1986). Not until 1993 was it realized that the water arc liberated energy from another source than the capacitor input energy. It caused Hathaway Consulting Services to resume experimentation with water arcs. The present paper presents a series of experiments which forms part of a continuing research program.

The principal discovery made in the past two years was that it is a collection of fog droplets in the water which explodes and not the liquid water itself. The term 'fog' is meant to include not only the tiny droplets which float in air but also larger droplets which fall in the atmosphere and would be more correctly described as 'mist'. The sole explanation of the explosions so far put forward contends that the intermolecular bonding energy in fog is less than 540 cal/g. the latent heat of bulk water. The bonding energy difference is then liberated in a quantum jump when the fog is formed in micro-seconds. It is difficult to determine the latent heat of fog, and no published measurements have been found.

The intermolecular bonding energy, that is the energy of liquid cohesion, is stored in water during the process of condensation. Vapor molecules give up their kinetic energy and exchange it for bonding energy. But the kinetic energy of the vapor in the clouds is the result of solar heating. Liberating the bonding energy is therefore a means of regaining concentrated solar energy.

Progress made in this research up to October 1, 1995, has been reviewed in a recently published book by Graneau and Graneau (1996). Further information is contained in a paper which was presented at the 1996 World Renewable Energy Congress (Graneau, 1996).

In the reviewed experiments, the energy delivered to small quantities of water, up to 1.5 cm<sup>3</sup>, was typically less than 50 J. This could not have increased the water temperature by more than 10°K. Steam explosions were out of the question because no liquid breakdown mechanism is known which can channel a significant fraction of the current into a thin water filament. A photocell measurement established that ionization was completed in  $0.8 \ \mu s$  and no current flowed around the circuit until after this time. It has to be remembered that the ionization process absorbs energy and does not generate heat.

As shown in the energy flow diagram of fig.1, the energy E2 is discharged from the capacitor (C) into a simple series circuit comprising an arc switch (S), the inductance (L), the short-circuit resistance R<sub>c</sub> and the water filled cavity (W). The discharge current i is of the form

$$i = I_0 e^{-t/T} \sin \omega t, \qquad (1)$$

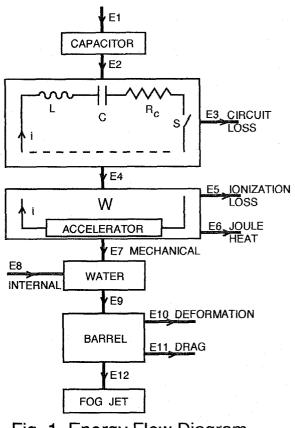
where  $I_0$  is the intercept of the exponential envelope on the current axis, T is the damping time constant,  $\omega = 2\pi f$  the ringing frequency, and t stands for time. From the current oscillogram we can determine T and the damping factor R given by standard circuit theory as

R = 2 L/T. (2)

R has two components

$$R = Ro + eb/irms.$$
(3)

 $R_0$  is the ohmic resistance of the discharge circuit and eb is the induced back-e.m.f. in the water which accounts for any mechanical work (E7) which has to be done on the water to generate cold fog. We know of no way in which the components of equ.(3) can be





obtained separately.

E7 must supply the surface tension energy increase required by fog formation and it may accelerate the droplets a little. This has to be done by electrodynamic Lorentz or Ampere forces. The Lorentz pinch force can produce thrust in the direction of current flow. Northrup (1907) proved that the pinch thrust will be of the general electrodynamic form

$$F_7 = (\mu_0/4\pi) k i^2$$
. (4)

The value calculated by Northrup for the dimensionless k-factor was k=0.5, whatever the diameter of the current cross-section.

E12 is the kinetic energy of the fog jet as it leaves the accelerator. The impulse this jet exerts on an absorbing balsa wood secondary projectile has been measured (Graneau and Graneau, 1996) and is given by

$$P_{12} = \int F_{12}dt = m uav, \qquad (5)$$

where m is the mass of the fog and  $u_{av}$  its average velocity. This should be compared to the mechanical impulse received by the fog droplets from the electrodynamic impulse P7. We may write

$$P_7 = \int F_7 dt = (\mu_0/4\pi) k \int i^2 dt.$$
 (6)

The action integral  $\int i^2 dt$  is available from the current oscillogram. To compare P12 with P7 we express P12 by

$$P_{12} = (\mu_0/4\pi) k' \int i^2 dt,$$
 (7)

where

$$k' = 107 \text{ m } u_{av} / \int i^2 dt.$$
 (8)

The dimensionless factor k' is now an experimentally determined quantity.

As soon as water arc explosion forces were measured ten years ago (Azevedo et al, 1986) it was found that k'>>k. This fact was confirmed in all subsequent experiments. It left little doubt that the water arc explosions contained additional energy (E8) over and above E7.

When Ampere's force law was used in equ.(6), the k-values increased from 0.5 to  $\sim 200$  (Graneau and Graneau, 1996). This was still far too small to deny the existence of E8 and gave an impulse ratio P12/P7 of the order of 50 - 100. Newtonian mechanics then requires that, provided the impulses act on the same mass (fog),

$$E_{12}/E_7 = (P_{12}/P_7)^2.$$
 (9)

This can be proved as follows. If a mass m is accelerated to the velocity v1 it requires an impulse of

$$\mathbf{P}_1 = \int \mathbf{F}_1 d\mathbf{t} = \mathbf{m} \ \mathbf{v}_1. \tag{10}$$

Let the same mass acquire additional energy in flight (E8) to reach the velocity v2, then the impulse becomes

$$P_2 = m v_2.$$
 (11)

Therefore the impulse ratio is

$$P_2/P_1 = v_2/v_1.$$
 (12)

This makes the ratio of final to initial kinetic energy

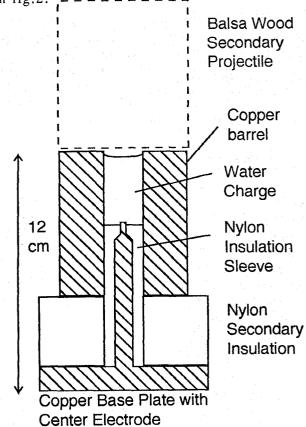
$$E_2/E_1 = \frac{1}{2} m v_2^2 / \frac{1}{2} m v_1^2 = (P_2/P_1)^2,$$
 (13)

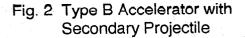
which proves equ.(9).

For the impulse ratios of 50 - 100 of the water arc experiments this implies E12 is at least 1000 times larger than E7. We therefore claim that virtually all the kinetic energy of the fog jet leaving the water plasma accelerator is derived from the internal water energy contribution, E8.

#### **TYPE B ACCELERATOR RESULTS**

The various accelerator designs used since 1983 were described by Graneau and Graneau (1996). A new design, which has been called the type B accelerator, is shown in fig.2.





To determine the fog jet momentum, a secondary projectile consisting of balsa wood stands on the accelerator barrel. The dry mass of the projectile is labeled M while the fog mass absorbed in the wood is denoted by m. C=0.565  $\mu$ F capacitance is charged to the voltage V<sub>0</sub> and then discharged through the accelerator by closing the switch S. An oscilloscope records the discharge current i(t).

The throw height h of the secondary projectile is measured with a freeze-frame video camera. This defines the initial velocity  $v_0$  of the projectile as

$$\mathbf{v}_{0} = \sqrt{\left(2 \ \mathbf{g} \ \mathbf{h}\right)}, \tag{14}$$

where g is the acceleration due to gravity. Because of momentum conservation, the average velocity,  $u_{av}$ , of the fog mass that penetrated deep into the balsa wood is given by

$$u_{av} = (M+m) v_0/m.$$
 (15)

In some shots not all the capacitor energy is discharged, leaving a residual voltage  $V_r$  on the capacitor terminals. Hence the energy actually discharged into the circuit is

$$E_2 = \frac{1}{2} C (V_0^2 - V_r^2).$$
(16)

The kinetic energy of the fog jet is

$$E_{12} = \frac{1}{2} m \text{ urms}^2.$$
 (17)

Neither the mass distribution of the fog droplets nor their velocity distribution are known. As on previous occasions, the simplifying assumption is made that the droplets are of equal size and their velocity distribution is half a cycle of a sine wave. This results in

$$urms = 1.11 uav.$$
 (18)

The table lists the results of 14 shots. In all cases the water charge was w=1.5 cm<sup>3</sup> of distilled water at room temperature.

### DISCUSSION OF RESULTS

The kinetic energies of the fog jets  $(E_{12})$  have been derived from the dry and wet weights of the balsa wood secondary projectile, M and M+m, the throw height h,

and equs.(10) to (14). The table shows these energies to vary between 13.0 and 29.2 J. Take shot SP24 with the largest kinetic energy output. For this shot the fog mass was m=0.504 g and its average velocity came to  $u_{av}=306.4$  m/s. This resulted in an impulse exerted on the secondary projectile of P12= $mu_{av}=0.154$  N s. The action integral of this shot was  $\int i^2 dt=120.5$  A<sup>2</sup>s. Then with the

# TABLE OF RESULTS

Shot	V∘	E2 M	in Loss	uav	E12
#	kV	J	J	m/s	J
SP12	10	28.3	24.4	258	21.0
SP13	9	22.9	22.4	273	21.5
SP14	12	40.7	27.2	235	21.5
SP15	12	40.7	27.2	244	17.8
SP16	12	40.7	27.2	229	20.9
SP17 SP18 SP19 SP20 SP21	10 10 10 10 10	28.3 28.3 28.3 28.3 28.3 28.3	24.4 24.4 24.4 24.4 24.4	172 258 274 218 191	13.0 21.8 23.1 17.8 16.1
SP22 SP23 SP24 SP25	10 12 12 12	28.3 39.8 39.8 39.8 39.8	24.4 27.2 27.2 27.2	251 243 306 275	19.7 22.3 29.2 28.5

Ampere force factor k=200, equ.(6) gives P7=2.41×10<sup>-3</sup> N s. The impulse and energy ratios, therefore, are P12/P7=63.9 and E12/E7=4083. Hence E7=7.15 mJ, which is negligible compared to E12=29.2 J and demonstrates that virtually all the kinetic energy developed by the explosion must be internal water energy.

In spite of the gain in internal water energy, the overall energy ratio, E12/E2 is less than unity because of the five loss components indicated in fig.1. Additional losses occur because of electrolytic action in the water and the emission of light and sound from the arc. We have made a rough estimate of the circuit losses. E3 is derived from the short circuit resistance Rc and the action integrals of the water shots. E6 is obtained from the water temperature rise of a few degrees measured with a thermocouple projecting through the barrel into the water cavity. The ionization energy is estimated by a method described by Graneau and Graneau (1996). The sum of the three loss components is listed in the table under minimum circuit loss. It varies between 67 and 94 percent of the input energy E2, providing further confirmation that  $E_{12}/E_{7}>1$ .

To utilize the internal water energy for electricity generation, large reductions in circuit loss and barrel losses have to be achieved. Our objective has been to prove the liberation of internal water energy. We have made no effort to optimize the process.

### REFERENCES

Azevedo, R., Graneau, P., Millet, C. and Graneau, N., 1986, "Powerful Water-Plasma Explosions", Physics Letters A, Vol.117, p.101.

Frungel, F., 1948, "Zum mechanischen Wirkungsgrad von Flussigkeitsfunken", Optik, Vol.13, p.125.

Gilchrist, I., and Crossland, B., 1967, "The Forming of Sheet Metal Using Underwater Electrical Discharges", IEE Conference Publication, No.38, p.92.

Graneau, P., 1996, "Gaining Solar Energy from Ordinary Water", Proceedings of the World Renewable Energy Congress IV, Denver, CO.

Graneau, P. and Graneau N., 1985, "Electrodynamic Explosions in Liquids", Applied Physics Letters, Vol.46, p.468.

Graneau, P. and Graneau, N., 1996, Newtonian Electrodynamics, World Scientific, New Jersey, pp.249-271.